

HR500

Single Room Heat Recovery Unit



Features & Benefits

- Efficient 550m³/h heat recovery ventilation unit or high performance 900m³/h extract fan
- · Lightweight, compact and easy to install
- Integral shutters on X type model
- Easy to clean
- 70% heat recovery
- Controller with sensor mode, allows a range of sensors to be used in conjunction with the HR500 and HR500X units
- IPX5 rated

Heat Recovery Ventilation

HR500 heat recovery ventilation units for through wall installation, which exhaust stale air whilst introducing warmed fresh air from the outside.

Ideal for computer rooms, classrooms, offices and the health and leisure industries. The Vent-Axia HR500 unit is the perfect solution to commercial areas that require a high performance balanced intake/extract scheme. As a heat recovery ventilation unit it moves a useful 1531/s of air.

The compact heat recovery cube interleaves outgoing warm air with incoming fresh air and allows the heat from one to warm the other without the two streams mixing. Energy is saved on room heating with no power being used by the cube itself.

The HR500 and HR500X consist of a tough telescopic wall sleeve into which the main body of the unit is housed. Walls of up to 670mm thick can be easily accommodated. Behind the neat deflecting fascia grilles are the filters, the heat exchange cube and fan units. All wall sleeve components, the heat exchange cube and the fascia grilles are made of tough polymeric materials.

Electrical

Maximum ambient temperature +40°C. Supply Voltage 220-240V/1/50Hz.

Models

HR500 Commercial

Wall-mounted intake/extract ventilation unit with built-in heat recovery facility. For commercial and leisure areas. Lightweight, compact and easy to install.

Stock Ref 14101010

HR500X

As HR500 with shutters.

Stock Ref 14101070

HR500 Controller

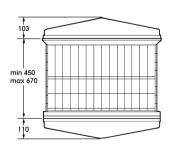
Surface mounting. On/Off remote sensor mode. Heat exchange, single fan extract or twin fan extract modes. Infinitely variable speed. Minimum speed setting. Suitable for controlling up to 2x HR500.

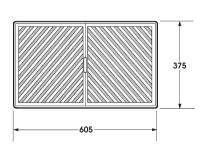
Stock Ref W14301010

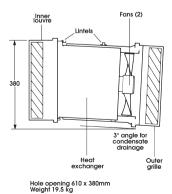
Performance

	Airflow performance (I/s)			Sound
	Heat recovery	Extract mode	Watts	dB(A) @ 3m
Model	mode	(max)	(max)	(max)
HR500	153l/s	250l/s	200	53
HR500X	153l/s	250l/s	220	53

HR500 & HR500X







T: 0844 856 0590