



MASTERColour CDM-R111 Elite



MASTERColour CDM-R111 Elite CDM-R111 Elite 70W/930 GX8.5 24D

MASTERColour CDM-R111 Elite combines the trendy look of 111 mm aluminium-reflector halogen lamps with the long life, high energy efficiency and crisp white light of MASTERColour CDM.

Warnings and Safety

- · Control gear must include end-of-life protection (IEC61167, IEC 62035)
- Use only with electronic control gear. 35W/930 lamps may also use electromagnetic gear.
- A lamp breaking is extremely unlikely to have any impact on your health. If a lamp breaks, ventilate the room for 30 minutes and remove the parts, preferably with gloves. Put them in a sealed plastic bag and take it to your local waste facilities for recycling. Do not use a vacuum cleaner.

Product data

General Information		
Cap base	GX8.5 [GX8.5]	
Operating position	UNIVERSAL [Any/Universal]	
Life to 5% failures (nom.)	8000 h	
Life to 10% failures (nom.)	9500 h	
Life to 20% failures (nom.)	10500 h	
Life to 50% failures (nom.)	12000 h	
ANSI code HID	C139/O	
Switching cycle	1,050X	
	Narrow Cone	
Light Technical		
Colour Code	930 [CCT of 3,000 K]	

Beam Angle (Nom)	24 °
Beam angle technical	23 °
Beam angle technical	28 °
Beam angle technical	18 °
Luminous flux (nom.)	3550 lm
Luminous intensity (min.)	12000 cd
Luminous intensity (nom.)	16000 cd
Beam description	Narrow Flood
Colour designation	Warm white (WW)
Lumen maintenance 12,000 hours (nom.) 70 %	
Lumen maintenance 2,000 hours (nom.)	90 %
Lumen maintenance 4,000 hours (nom.)	85 %
Design mean lumens	3100 lm

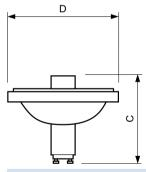
Datasheet, 2021, September 2 data subject to change

MASTERColour CDM-R111 Elite

Chromaticity coordinate X (nom.)	0.434
Chromaticity coordinate Y (nom.)	0.398
Correlated Colour Temperature (Nom)	3000 K
Luminous efficacy (rated) (nom.)	50 lm/W
Colour-rendering index (min.)	89
Colour rendering index (nom.)	92
LLMF at end of nominal lifetime (nom.)	70 %
Luminous flux in 90° cone (rated)	3550 lm
Operating and Electrical	
Power (Rated) (Nom)	73.2 W
Re-ignition time (min.) (max.)	15 min
Warm-up time to 60% light (nom.)	120 s
Ignition time (max.)	30 s
Voltage (Max)	98 V
Voltage (Min)	80 V
Voltage (Nom)	89 V
Controls and Dimming	
Dimmable	No
Run-up time 90% (max.)	3 min
Mechanical and Housing	
Lamp Finish	Reflector

R111 [R 111mm]	
G	
6.6 mg	
6.6 mg	
74 kWh	
473283	
871829168970600	
MASTERColour CDM-R111 Elite CDM-R111 Elite	
70W/930 GX8.5 24D	
8718291689706	
68970600	
70CDMER11193024	
1	
6	
928195705330	
96.000 g	
MRS/UB-70/930-H-GX8.5-111/88/24	

Dimensional drawing

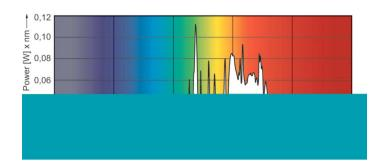


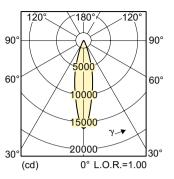
CDM-R111 Elite 70W/930 24D

Product	D (max)	C (max)
MASTERColour CDM-R111 Elite CDM-R111 Elite 70W/930	111 mm	95 mm
GX8.5 24D		

MASTERColour CDM-R111 Elite

Photometric data





LDLD_CDMR111E_0008-Light distribution diagram



© 2021 Signify Holding All rights reserved. Signify does not give any representation or warranty as to the accuracy or completeness of the information included herein and shall not be liable for any action in reliance thereon. The information presented in this document is not intended as any commercial offer and does not form part of any quotation or contract, unless otherwise agreed by Signify. Philips and the Philips Shield Emblem are registered trademarks of Koninklijke Philips N.V.