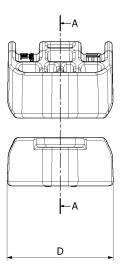
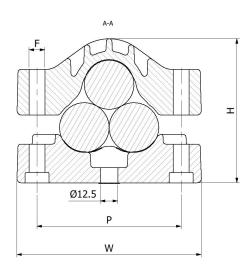


- MANUFACTURED AS STANDARD IN A HIGH STRENGTH LSF GLASS FILLED NYLON
- SINGLE OR TWO BOLT CLEAT FIXING OPTIONS
- SHAPING OF THE CLEAT ENSURES CABLES ARE HELD IN A TREFOIL FORMATION ACROSS THE RANGE
- SHORT CIRCUIT AND MECHANICALLY TESTED TO IEC 61914
- FOR SPECIAL APPLICATIONS TRIDENT CAN BE SUPPLIED IN ALTERNATIVE POLYMERS







	CABLE RANGE		DIMENSIONS (mm)					WEIGHT
PART NO.	MIN Ø (mm)	MAX Ø (mm)	W	Н	D	Р	F	(g)
TR24-29	24	29	122	91	77	92.5	M10	360
TR27-32	27	32	126	95	77	98.5	M10	370
TR30-36	30	36	134	104	77	104.5	M10	383
TR34-41	34	41	144	112	77	114.5	M10	485
TR39-47	39	47	156	124	77	126.5	M10	568
TR45-54	45	54	172	138	77	142.5	M10	666
TR52-62	52	62	190	153	77	160.5	M10	793
TR60-72	60	72	215	177	98	182	M12	1100
TR69-83	69	83	238	198	98	205	M12	1300

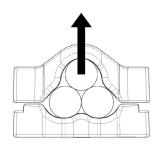




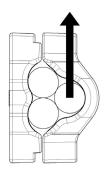
TESTING SUMMARY

Trident Cleats have been tested in line with the International Standard 'Cable Cleats for Electrical Installations' IEC 61914:2015. Typical results are detailed below, please note that these testing values are maximums and safety factors appropriate to your application should be used:

PROPERTY	CLASSIFICATION CLAUSE IEC 61914	UNITS / CLASSIFICATION	TEST DATA	
CLEAT TYPE	6.1.2	NON-METALLIC	-	
TEMP. FOR PERMAMENT APPLICATION	6.2	°C	-40 - 60	
UV RESISTANCE	6.5.1.2	XENON ARC METHOD A	PASS	
CORROSION RESISTANCE	6.5.2	N/A	N/A	
IMPACT RATING	6.3.5	VERY HEAVY	PASS	
FLAME PROPAGATION TEST	10.0, 10.1	APPLICATION TIME ≥30s	PASS	
AXIAL LOAD RATING	6.4.3, 9.4	NEWTONS (N)	1500	
LATERAL LOAD RATING	6.4.2, 9.3	NEWTONS (N)	HORIZONTAL - 2250N VERTICAL -2250N	
RESISTANCE TO ELECTROMECHANICAL FORCE	6.4, 6.4.5, 9.5	CLEATS AT 300MM INTERVALS	134kA (REPORT No. PDL- 18.071.6)	
(SHORT CIRCUIT TESTING)		(WITHSTANDING MORE THAN ONE SHORT CIRCUIT)	CABLE OD= Ø36mm	
RESISTANCE TO ELECTROMECHANICAL FORCE	6.4, 6.4.5, 9.5	CLEATS AT 600MM INTERVALS	94kA (REPORT No. PDL- 18.071.5)	
(SHORT CIRCUIT TESTING)		(WITHSTANDING MORE THAN ONE SHORT CIRCUIT)	CABLE OD= Ø36mm	



LATERAL LOAD 'VERTICAL' DIRECTION



LATERAL LOAD 'HORIZONTAL DIRECTION'

This data sheet is subject to change without notice. The information provided has been generated in laboratory conditions, as such results in use may vary.