SIEMENS

Data sheet 3RF2310-2AA06



Solid-state contactor 1-phase 3RF2 AC 51 / 10 A / 40 $^{\circ}\text{C}$ 48-600 V / 24 V DC Spring-type terminal

product brand name	SIRIUS	
product designation	solid-state contactor	
design of the product	single-phase	
product type designation	3RF23	
manufacturer's article number		
_3 of the accessories that can be ordered	3RF2900-0EA18	
product designation		
_3 of the accessories that can be ordered	converter	
General technical data		
product function	zero-point switching	
power loss [W] for rated value of the current		
 at AC in hot operating state 	11 W	
 at AC in hot operating state per pole 	11 W	
without load current share typical	0.4 W	
insulation voltage rated value	600 V	
degree of pollution	3	
type of voltage		
 of the operating voltage 	AC	
of the control supply voltage	DC	
surge voltage resistance of main circuit rated value	6 kV	
shock resistance according to IEC 60068-2-27	15g / 11 ms	
vibration resistance according to IEC 60068-2-6	2g	
reference code according to EN 61346-2	Q	
reference code according to IEC 81346-2	Q	
Substance Prohibitance (Date)	05/28/2009	
Main circuit		
number of poles for main current circuit	1	
number of NO contacts for main contacts	1	
number of NC contacts for main contacts	0	
type of voltage of the operating voltage	AC	
operating voltage		
• at AC		
— at 50 Hz rated value	48 600 V	
— at 60 Hz rated value	48 600 V	
operating frequency rated value	50 60 Hz	
operating range relative to the operating voltage at AC		
● at 50 Hz	40 660 V	
● at 60 Hz	40 660 V	
operational current		
• at AC-51 rated value	10.5 A	

-t AO E4	7.5.4
• at AC-51 according to IEC 60947-4-3	7.5 A
according to UL 508 rated value	9.6 A
operational current minimum	100 mA
rate of voltage rise at the thyristor for main contacts maximum permissible	1 000 V/μs
blocking voltage at the thyristor for main contacts maximum permissible	1 600 V
reverse current of the thyristor	10 mA
derating temperature	40 °C
surge current resistance rated value	400 A
I2t value maximum	800 A ² ·s
Control circuit/ Control	
type of voltage of the control supply voltage	DC
control supply voltage 1	
 at DC rated value 	30 V
• at DC	15 24 V
control supply voltage	
 at DC initial value for signal <1> detection 	15 V
 at DC full-scale value for signal<0> recognition 	5 V
control current at minimum control supply voltage	
• at DC	13 mA
control current at DC rated value	15 mA
ON-delay time	1 ms; additionally max. one half-wave
OFF-delay time	1 ms; additionally max. one half-wave
Auxiliary circuit	
number of NC contacts for auxiliary contacts	0
number of NO contacts for auxiliary contacts	0
number of CO contacts for auxiliary contacts	0
Installation/ mounting/ dimensions	
fastening method	screw fixing and snap-on mounting on standard mounting rail 35 mm according
	to IEC 60715
• side-by-side mounting	Yes
design of the thread of the screw for securing the equipment	M4
height	95 mm
width	22.5 mm
depth	88 mm
Connections/ Terminals	
product component removable terminal for auxiliary and control circuit	Yes
type of electrical connection	
for main current circuit	spring-loaded terminals
for auxiliary and control circuit	spring-loaded terminals
type of connectable conductor cross-sections	
• for main contacts	
— solid	2x (0.5 2.5 mm²)
 finely stranded with core end processing 	2x (0.5 1.5 mm²)
 finely stranded without core end processing 	2x (0.5 2.5 mm²)
for AWG cables for main contacts	2x (18 14)
connectable conductor cross-section for main contacts	
solid or stranded	0.5 2.5 mm²
 finely stranded with core end processing 	0.5 1.5 mm²
finely stranded without core end processing	0.5 2.5 mm²
type of connectable conductor cross-sections	
 for auxiliary and control contacts 	
— solid	0.5 1.5 mm²
 finely stranded with core end processing 	0.5 2.5 mm²
 finely stranded without core end processing 	0.5 2.5 mm²
for AWG cables for auxiliary and control contacts	1x (AWG 20 12)
AWG number as coded connectable conductor cross section for main contacts	10 14
stripped length of the cable	
There is the second	

for made and adv	7
• for main contacts	7 mm
for auxiliary and control contacts	7 mm
Safety related data	
protection class IP on the front according to IEC 60529	IP20
touch protection on the front according to IEC 60529	finger-safe, for vertical contact from the front
Ambient conditions	
installation altitude at height above sea level maximum	1 000 m
ambient temperature	
 during operation 	-25 +60 °C
during storage	-55 +80 °C
Electromagnetic compatibility	
conducted interference	
 due to burst according to IEC 61000-4-4 	2 kV / 5 kHz behavior criterion 2
 due to conductor-earth surge according to IEC 61000-4-5 	2 kV behavior criterion 2
 due to conductor-conductor surge according to IEC 61000-4-5 	1 kV behavior criterion 2
 due to high-frequency radiation according to IEC 61000- 4-6 	140 dBuV in the frequency range 0.15 80 MHz, behavior criterion 1
field-based interference according to IEC 61000-4-3	80 MHz 1 GHz 10 V/m, behavior criterion 1
electrostatic discharge according to IEC 61000-4-2	4 kV contact discharging / 8 kV air discharging, behavior criterion 2
conducted HF interference emissions according to CISPR11	Class A for industrial environment
field-bound HF interference emission according to CISPR11	Class B for the domestic, business and commercial environments
Short-circuit protection, design of the fuse link	
manufacturer's article number	
 of gS fuse for semiconductor protection at NH design usable 	3NE1813-0
 of full range R fuse link for semiconductor protection at cylindrical design usable 	<u>5SE1316</u>
 of back-up R fuse link for semiconductor protection at NH design usable 	<u>3NE8015-1</u>
 of back-up R fuse link for semiconductor protection at cylindrical design 10 x 38 mm usable 	3NC1032
 of back-up R fuse link for semiconductor protection at cylindrical design 14 x 51 mm usable 	3NC1440
 of back-up R fuse link for semiconductor protection at cylindrical design 22 x 58 mm usable 	3NC2240
manufacturer's article number of the gG fuse	
at NH design usable	3NA6803-6
Certificates/ approvals	

sertificates/ approvais

General Product Approval







Confirmation





EMV Test Certificates other



Special Test Certificate

Type Test Certificates/Test Report

Confirmation



Further information

Siemens has decided to exit the Russian market (see here).

https://press.siemens.com/global/en/pressrelease/siemens-wind-down-russian-business

Siemens is working on the renewal of the current EAC certificates.

Please contact your local Siemens office on the status of validity of the EAC certification if you intend to import or offer to supply these products to an EAC relevant market (other than the sanctioned EAEU member states Russia or Belarus).

Information on the packaging

https://support.industry.siemens.com/cs/ww/en/view/109813875

Information- and Downloadcenter (Catalogs, Brochures,...)

https://www.siemens.com/ic10

Industry Mall (Online ordering system)

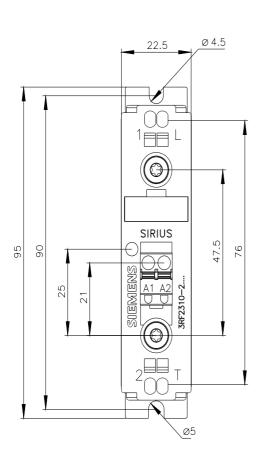
https://mall.industry.siemens.com/mall/en/en/Catalog/product?mlfb=3RF2310-2AA06

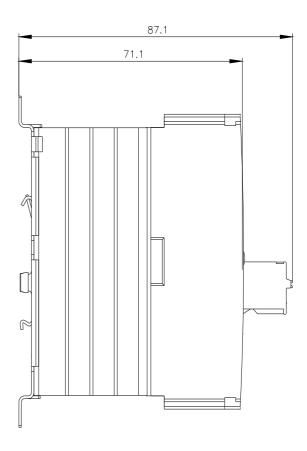
Cax online generator

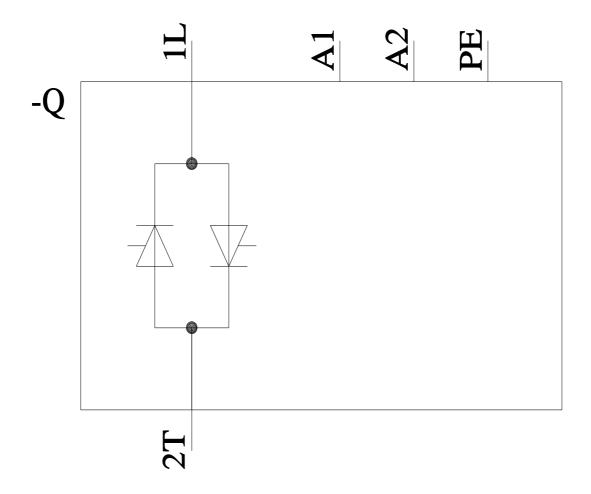
 $\underline{\text{http://support.automation.siemens.com/WW/CAXorder/default.aspx?lang=en\&mlfb=3RF2310-2AA06}$

Service&Support (Manuals, Certificates, Characteristics, FAQs,...) https://support.industry.siemens.com/cs/ww/en/ps/3RF2310-2AA06

Image database (product images, 2D dimension drawings, 3D models, device circuit diagrams, EPLAN macros, ...) http://www.automation.siemens.com/bilddb/cax_de.aspx?mlfb=3RF2310-2AA06&lang=en







last modified: 10/6/2023 🖸