
Code: 340200-00





The range of street luminaires has been considerably expanded with the introduction of new fixtures with different light distributions to better meet urban lighting needs and to allow lighting designers to adjust to any setting. Stelvio and Mini Stelvio represent the latest generation of

Stelvio and Mini Stelvio represent the latest generation of streetlights, designed to fit new bulbs and modern lighting management and control systems.

The die-cast aluminium housing with aerodynamic profile is made to minimise wind resistance and features cooling fins to allow heat dissipation and optimal LED operation.

allow heat dissipation and optimal LED operation. Stelvio and Mini Stelvio are also equipped with an anticondensation valve and a control system that automatically reduces the current in the event of abnormal temperature rise. These features ensure long service life.

The whole range includes dimming options. Moreover, there is a stand-alone system that reduces the luminous flux at night.

Each individual lighting fixture can be monitored via a sophisticated control, management and diagnostic system. This is a system that can be operated remotely via power line

carrier or wireless. Stelvio and Mini Stelvio are products with a simple, linear design, with IP66 rating, in full compliance with lighting pollution standards and ENEC regulations.

Available in street, cycle and asymmetric optic versions. 350maA and 700mA power supply.

A controller is built into the luminaire to monitor the luminaires operating parameters. The system also records data regarding the off-on times, the

The system also records data regarding the off-on times, the hours of LED use, and the total energy consumed by the system.

It is also possible to receive information regarding the supply voltage, current and power used, and the working temperature of the LEDs.

In the event of luminaire failures or anomalies, the system immediately sends the control station the data regarding the system and the luminaire that generated the failure.

It is possible to choose the driving current of the LEDs to ensure that the appropriate power is always available for any given design condition.



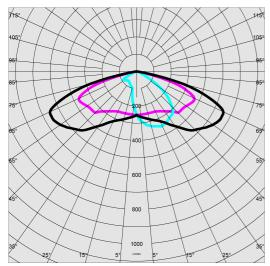
	GENERAL INFORMATION
Article	3375 - Mini Stelvio - high performance - street
Code	340200-00
	DIMENSIONS AND WEIGHT
Length (mm)	530 mm
Width (mm)	280 mm
Height (mm)	156 mm
Weight (Kg)	7.68 kg
	INSTALLATION
Diameter (Ø) of pole connector (mm)	60-63 mm
Surface exposed to wind (mm)	L 13900 mm², F 40000 mm²
	ELECTRICAL CHARACTERISTICS AND CONTROLS
Voltage (V)	230 V
Frequency (Hz)	50 Hz
Wiring	CLD
Power factor	≥0.9
Surge protector (common) (EN 61547)	6 kV, 10 kV
Insulation class	Class II



Controllability

None

Code: 340200-00



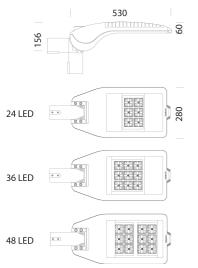
2013月1日月1日日 山本市市市市市市市
11 S S S S S S S S S S S

	PHOTOMETRIC DATA
Lighting source	LED
CRI	≥70
Luminous flux (output) (lm)	6075 lm
Power absorption (total) (W)	36 W
ССТ	4000 K
Luminous efficacy (lm/W)	169 lm/W
Low Flicker	luminaire with very low flicker: evenly distributed light for greater visual safety.
LED flux maintenance	80000 hr, L 80, B 20
	MECHANICAL CHARACTERISTICS
Impact resistance rating (IK)	MECHANICAL CHARACTERISTICS
Impact resistance rating (IK)	
	IK09



Please contact the Consulting and Design Centre for any technical information. The reported luminous flux is the flux emitted by the light source with a tolerance of ± 10% compared to the indicated value. The total wattage absorbed by the system will not exceed 10% of the reported value. Technical lighting data may be subject to changes and improvements due to the fast evolution of the technology. Sunday, January 14, 2024

Code: 340200-00



DOWNLOAD

MOUNTS

AssemblyInstructions stelvio - ministelvio 07-21.pdf

DESIGNS

TechnicalDrawing 3375.dxf

TechnicalDrawing3D disano 3375 ministelvio 48led.3ds




	MATERIALS AND COLOURS
Housing	in die-cast aluminium and designed with a very small surface exposed to wind. Cooling fins integrated in the cover.
Optics	in high-performance PMMA resistent to high temperatures and UV rays.
Diffuser	extra-clear, tempered glass, 4 mm thick, resistant to thermal shock and impact (UNI-EN 12150-1:2001).
Heat sink	the heat sink is designed and made to allow the LEDs to operate at temperatures capable of ensuring excellent performance/output and long service life.
Pole connection	in die-cast aluminium with clamps for fastening the fixture at different angles. Adjustable from 0° to 15° for side-mount applications; and from 0° to 10° for top-mount applications. Tilt pitch 5°. Suitable for 63-60 mm diameter poles.
Coating	pre-treatment of metal surface, polyester powder coating to ensure resistance to corrosion and salt spray fogs, UV stabilised.
Special coating (UPON REQUEST)	upon request: available with coating tested to withstand corrosion tests in agressive artificial atmospheres (UNI EN ISO 9227) or marine environments (sea front).
Colour	Anthracite
Equipment	 selector switch. IP67 quick connector. anti-condensation valve. temperature controller with auto-reset. EN 61547 compliant surge protection. BASIC PROG built-in functions.
	STANDARDS AND COMPLIANCE
Photobiological safety class	RG0 Ethr
Markings and tests	CE, ENEC
Reference standards	EN60598-1. With degree of protection according to EN60529.
Laboratory Tests	compliant with third-party certified vibration tests pursuant to ANSI C136.31: Street Lighting - Luminaire Vibration. Test level: 3.0G Level 2 for bridge/overpass applications.
Energy Label	c
	GEAR
	- protection of up to 10KV.
Upon request	1-10V dimmable power supply, subcode 12 - virtual midnight device, subcode 30 - power line carrier, subcode 0078 - Nema Socket, subcode 40 - Zhaga Socket, subcode 0054
Upon request	- virtual midnight device, subcode 30 - power line carrier, subcode 0078 - Nema Socket, subcode 40



Please contact the Consulting and Design Centre for any technical information. The reported luminous flux is the flux emitted by the light source with a tolerance of ± 10% compared to the indicated value. The total wattage absorbed by the system will not exceed 10% of the reported value. Technical lighting data may be subject to changes and improvements due to the fast evolution of the technology. Sunday, January 14, 2024

Code: 340200-00





Please contact the Consulting and Design Centre for any technical information. The reported luminous flux is the flux emitted by the light source with a tolerance of ± 10% compared to the indicated value. The total wattage absorbed by the system will not exceed 10% of the reported value. Technical lighting data may be subject to changes and improvements due to the fast evolution of the technology. Sunday, January 14, 2024