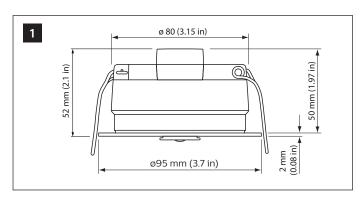
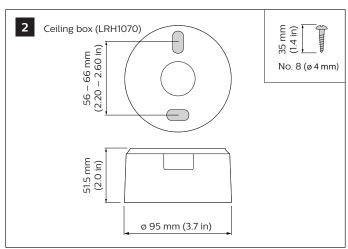


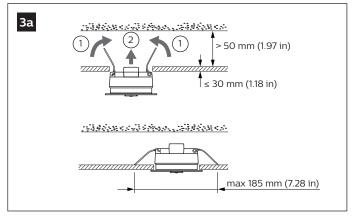


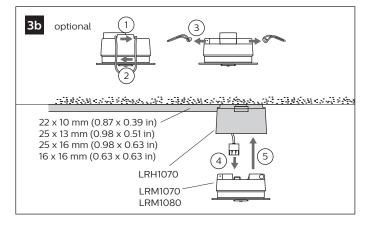
## Installation Instructions

Instructions d'installation Istruzioni per l'installazione Installationsanweisungen Installatie-instructies Instrucciones de instalación インストール手順 安装指示







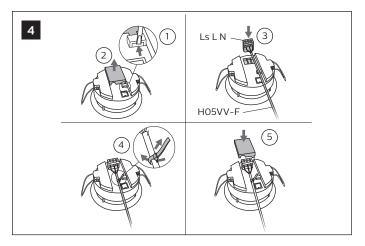


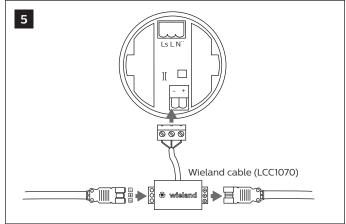


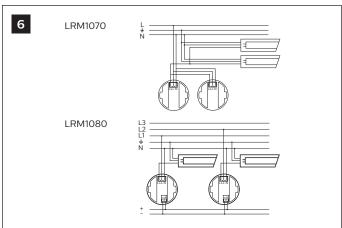


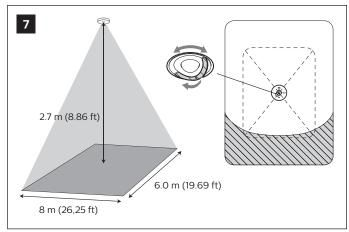


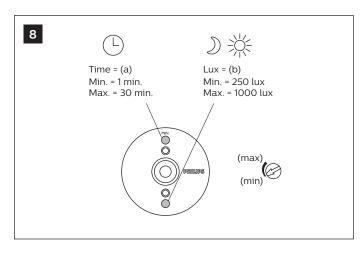
3222 636 49841 28 September 2016 www.philips.com/controls

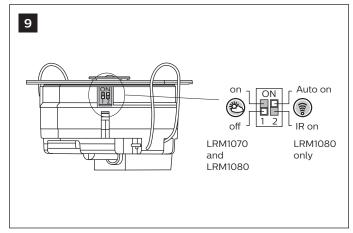












Hazardous Substances		
Туре	LRM1070	LRM1080
Lead (Pb)	Х	Х
Mercury (Hg)	0	0
Cadmium (Cd)	0	0
Hexavalent Chromium (Cr (VI))	0	0
Polybrominated biphenyls (PBB)	0	0
Polybrominated diphenyl ethers (PBDE)	0	0

This table is prepared in accordance with the provisions of S I/T 11364

O: Indicates that said hazardous substance contained in all of the homogeneous materials for this part is below the limit requirement of GB/T 26572.

X: Indicates that said hazardous substance contained in at least one of the homogeneous materials used for this part is above the limit requirement of GB/T 26572.

## Warning

The connector of the OccuSwitch is capable of accepting a wide range of cables (1.5 to 2.5mm²), but when heavy ridged cables (especially single core) are used it is strongly advised to make use of the LCC1070 to prevent the OccuSwitch of being pushed out of the ceiling due to the weight of these ridged cables.

