

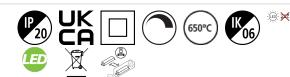
START Downlight Flat Dimmable 172mm Round Surface

START eco Downlight Flat 172 1200lm 840 DIM Surface 0053947



Product features

 START eco Downlight Flat DIM Surface is an integrated LED surface mounted downlight with a separate, phase dimmable driver and loop in- out box, 12W; 1200Lm; 100Lm/W; 4000K; IP20.




PRODUCT OVERVIEW


Draduet name	CTART and Reventional Flot 170 1000 to 940 DIM Confess
Product name	START eco Downlight Flat 172 1200lm 840 DIM Surface
Technology	LED
Housing	Aluminium
Mount	Ceiling surface mounting
General application	Hospitality
ETIM Class	EC001744
E-number FI	4278200
Warranty	3 years
Fixture luminous flux (Im)	1200
Luminaire efficacy (lm/W)	100
Colour temperature (K)	4000
Light colour	Neutral White
CRI (Ra)	80
Colour Variation Initial (SDCM)	SDCM5
Beam Angle (°)	120
Glare control	< 28
Photobiological Risk Group	RG0
Max load (A)	120
Total power consumption (W)	12
Electrical protection	Class II
Control gear type	LED driver constant current
Dimmable	Yes
Dimming method	Mains: leading / trailing edge
LED Flickering Rate	Ultra low (5% or less)
Housing colour	RAL 9003 - Signal white
IP rating	IP20
IK rating	IK06
Product EAN number	5410288539478

PHOTOMETRY



START Downlight Flat Dimmable 172mm Round Surface START eco Downlight Flat 172 1200lm 840 DIM Surface 0053947





TECHNICAL DRAWINGS

