



- Stylish, compact and sturdy wall mounted fixture (IP54+IK08)
- Easy wiring with through-wiring possibility
- Integrated CCT switch for color selection (3000K-4000K)













## **Specifications**

| Item Code   | Item Description                    | Equivalent<br>to (W) | Power<br>(W) | Lumen | Efficacy<br>(lm/W) |           |     | Weight (kg/pc) |
|---|-------------------------------------|----------------------|--------------|-------|--------------------|-----------|-----|----------------|
| Emergency version 3 hours, Motion Detection, Daylight Detection |                                     |                      |              |       |                    |           |     |                |
| 522020001100  | LEDWall-Mounted-E2 Rd275-22W-MD-EM3 | CFL 2x26W            | 22           | 2500  | 115                | 3000/4000 | Yes | 0.86           |

**Packaging Information** 

| 1 4 6 1 6 1 1 6 1 1 6 1 1 6 1 1 6 1 1 6 |                                       |            |                 |                   |               |        |  |
|---|---------------------------------------|------------|-----------------|-------------------|---------------|--------|--|
| Item  |                                       |            | Вох             |                   |               |        |  |
|   |                                       |            | Dimensions (mm) |                   |               |        |  |
| Item Code   | Item Description                      | EU HS Code | (LxWxH)         | Gross Weight (kg) | EAN           | pc/box |  |
| 52202000110   | O LEDWall-Mounted-F2 Rd275-22W-MD-FM3 | 94054239   | 285x285x80      | 1 14              | 6941408884202 | 1      |  |

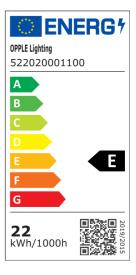
| Technical Specifications     |                                     |  |  |
|------------------------------|-------------------------------------|--|--|
| Lifetime (L70)               | 50,000 h                            |  |  |
| Lifetime (L80)               | 30,000 h                            |  |  |
| On-/Off-cycles               | 100,000                             |  |  |
| Colour consistency (SDCM)    | 4                                   |  |  |
| Dimmability                  | Sensor controlled (MD)              |  |  |
| Sensor type                  | Motion +<br>Daylight detection (MD) |  |  |
| Sensor technology            | Microwave (MW)                      |  |  |
| Finishing                    | White RAL9016                       |  |  |
| Colour rendering index (CRI) | > 80                                |  |  |
| Degree of protection (IP)    | IP54                                |  |  |
| Impact strength              | IK08                                |  |  |
| Protection class             | II                                  |  |  |
| With control gear            | Yes                                 |  |  |
| Glow wire test               | 850°C                               |  |  |
| Power factor                 | ≥ 0.9                               |  |  |

| <b>Electrical Supply</b>  |                    |
|---------------------------|--------------------|
| Frequency                 | 50/60 Hz           |
| Nominal voltage           | 220~240 V          |
| DC input voltage          | No                 |
|                           |                    |
| Mechanical Properties     |                    |
| Housing material          | Polypropylene (PP) |
| Optical material          | Polypropylene (PP) |
|                           |                    |
| <b>Ambient Conditions</b> |                    |
| Operating temperature     |                    |

| Ambient Conditions       |           |
|--------------------------|-----------|
| Operating temperature    |           |
| Operating temperature EM | 0~+45°C   |
| Application temperature  | +25°C     |
| Storage environment      |           |
| Storage environment EM   | -20~+25°C |
|                          |           |

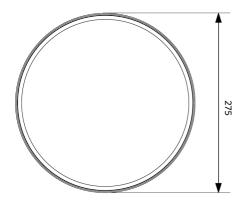


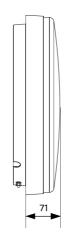




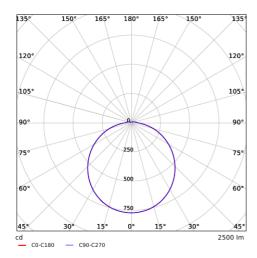
## Dimensional Drawing (mm)

LEDWall-Mounted-E2 Rd275

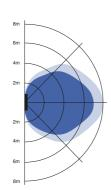




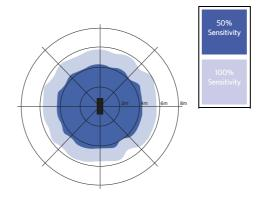
## **Photometric Data**



## Motion sensors - Detection range



Installation - Wall mounted Suggested installation height 1-3m



Installation - Ceiling mounted Suggested installation height 2.5-6m